

2024 HALF-YEAR RESULTS

13 August 2024



Nadaptronic 🔁

Di.IT



Schleuniger



AGENDA

- 1. First half of 2024 at a glance
- 2. Financial reporting
- 3. Priority areas and outlook for 2024
- 4. Questions and answers

First half of 2024 at a glance

Challenging market situation

Significant decline in revenues and EBIT

- Subdued order intake due to excess capacity in the automotive industry in Europe and Asia
- Lack of volume business
- Trend toward automation fundamentally intact

Strengthened market position in China in the area of electromobility

- Conclusion of contract for takeover of majority stake (56%) in Hosver as of beginning of July 2024
- Hosver is the leading manufacturer of machines for processing high-voltage cables

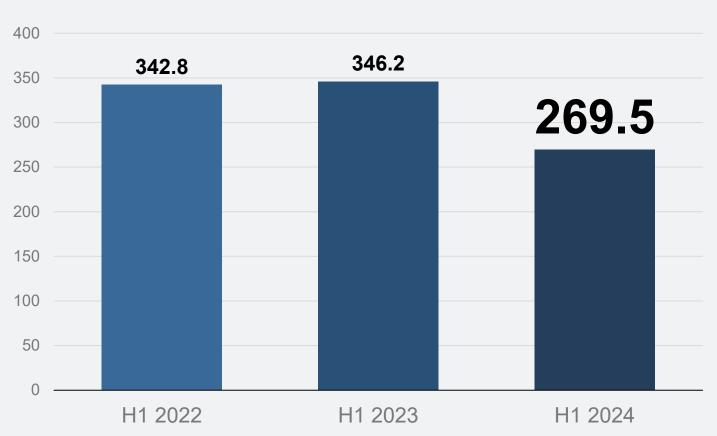
Consistent cost reduction and structural optimization

- Streamlining of product portfolio
- Optimization of location and global distribution structures
- Cost savings of several million CHF

Low order intake

Certain reluctance to invest, especially in Europe and Asia

- Significantly lower order intake compared to previous year (–22.1%)
- Excess capacity in the automotive industry in Europe and Asia and strained economic situation dampening investments
- Solid business in North and South America
- High investment activity in India



komax

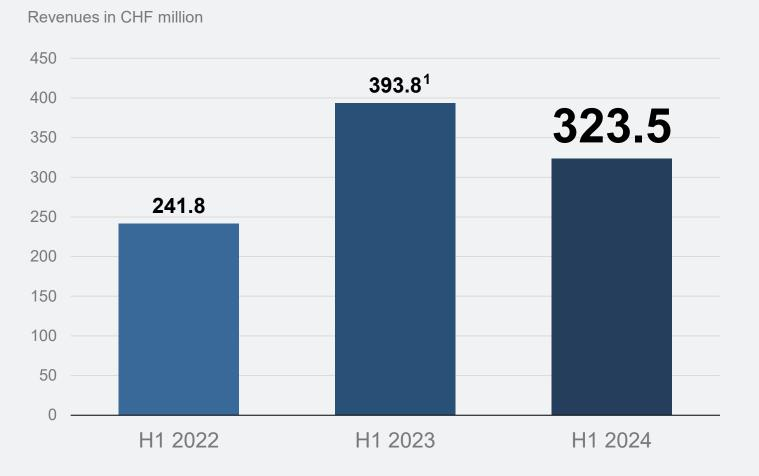
Order intake in CHF million

Revenues down by 17.9%

Industrial market segment less affected than Automotive market segment

- Solid order backlog (CHF 208.2 million) as at end-2023 partially compensated for decline in orders in the first half of 2024
- Revenues down in particular due to the lack of volume business
- Factors behind development of revenues
 - Acquisition-related growth: 2.5%
 - Organic development: –18.1%¹
 - Foreign currency impact: –2.3%

¹ Excluding a sale of a building in the first half of 2023.

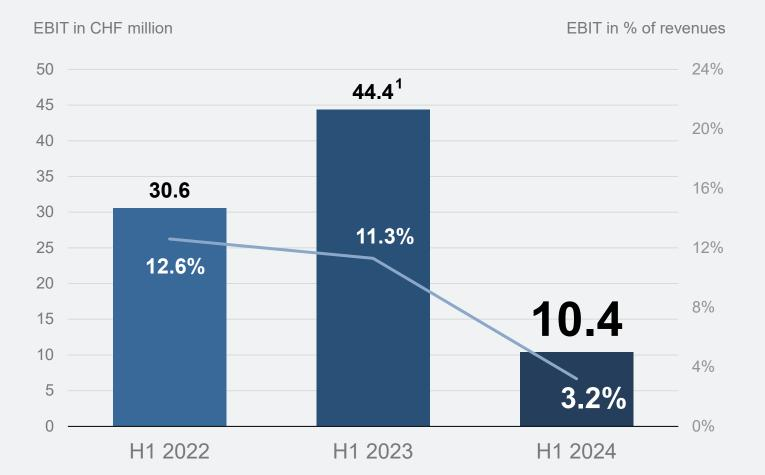


Sharp decline in EBIT

Strict cost management

- Lack of high-margin volume business impacts EBIT disproportionately
- EBIT of CHF 10.4 million contains one-time costs of CHF 3.9 million mainly due to restructuring
- For the full year 2024, the Komax Group anticipates cost savings of around CHF 20 million, of which around CHF 3 million took effect in the first half of 2024

¹ Excluding a sale of a building in the first half of 2023.



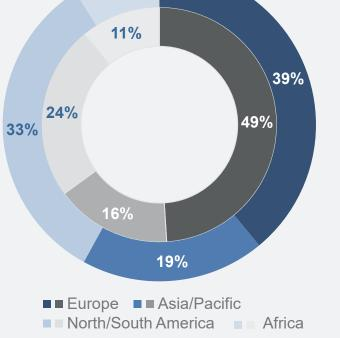
AGENDA

- 1. First half of 2024 at a glance
- 2. Financial reporting
- 3. Priority areas and outlook for 2024
- 4. Questions and answers

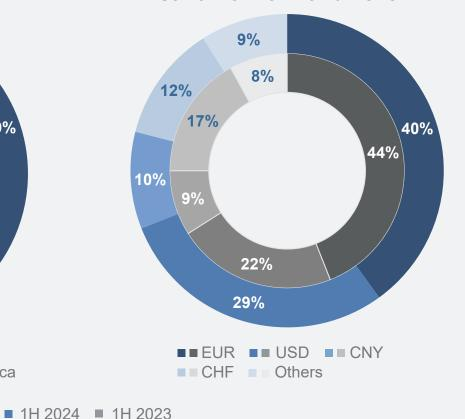
Development of revenues

Growth in North/South America

Revenues by region first half of 2024 and 2023 9%




Revenues by currency first half of 2024 and 2023



Revenues by region Change from first half of 2023





Negative foreign currency impact

Development of foreign currencies impacts EBIT margin

Foreign exchange rates

Currency	Rate as at 30.06.2024	Average rate H1 2024	Rate as at 30.06.2023	Average rate H1 2023
EUR	0.970	0.970	0.990	1.000
USD	0.910	0.890	0.910	0.930
CNY	0.125	0.124	0.125	0.135

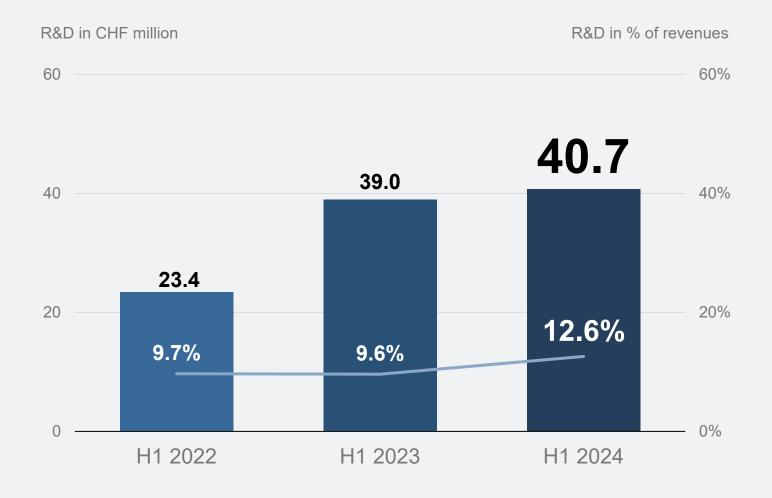
Foreign currency impact

Year	Revenues	Gross profit margin	EBIT margin
H1 2024	-2.3%	–1.6% pts	–0.6% pts
H1 2023	-2.6%	–1.6% pts	–0.6% pts

Continuous innovative strength

Innovative unique selling propositions for products as basis for long-term success

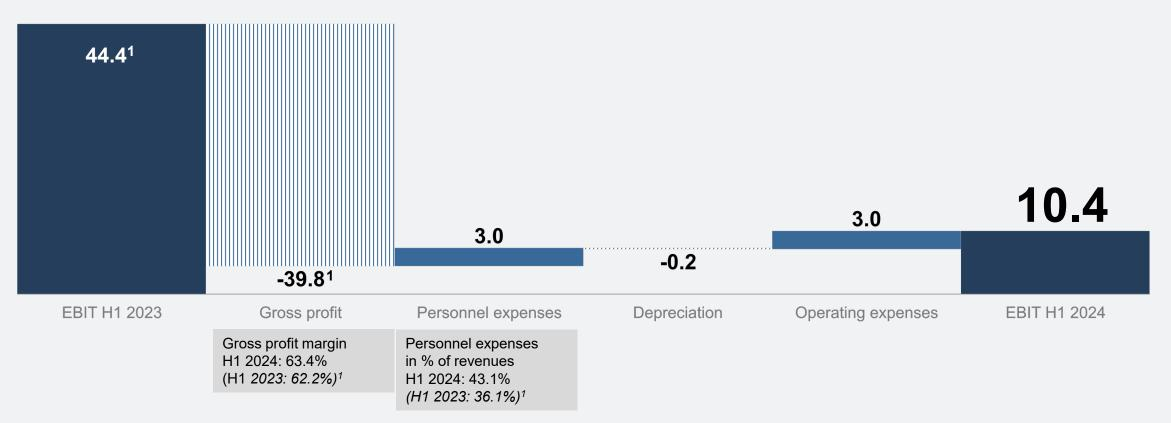
- Planned annual R&D expenditure: 8–9%
 - High current expenditure (12.6%) due to lower revenues levels
- Composition of R&D expenditure:
 - Internal development services of CHF 36.4 million (H1 2023: CHF 33.5 million)
 - Third-party services of CHF 4.3 million (H1 2023: CHF 5.5 million)
- Bundling of competencies and streamlining of product portfolio



Missing volume business impacts profitability

Excluding one-off costs, EBIT amounts to CHF 14.3 million and the EBIT margin is 4.4%

in CHF million

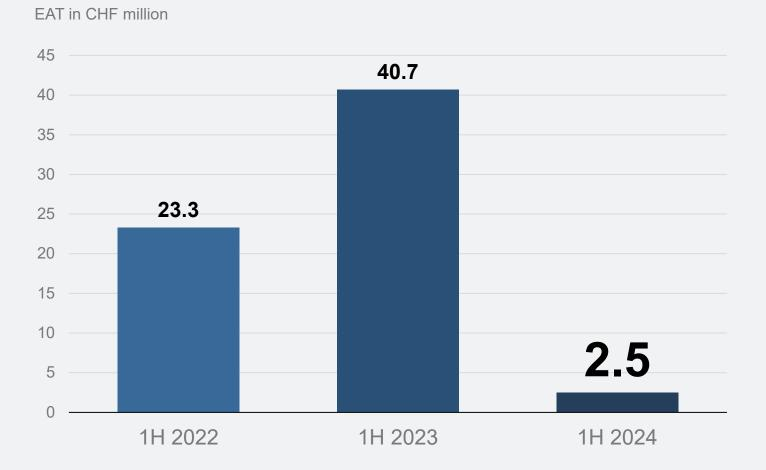


¹ Excluding a sale of a building in the first half of 2023.

Group earnings after taxes (EAT)

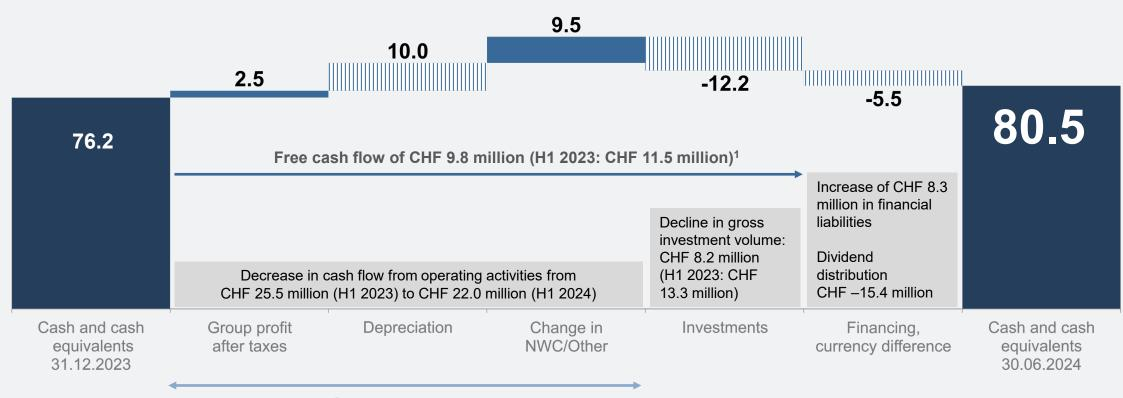
Positive result despite significantly lower revenues

- Financial result improved by CHF 1.7 million vs. previous year's period
- Tax rate as % of EBT: 67.5% mainly due to non-capitalized loss carryforwards (H1 2023: 20.3%)
- Expected mid-term tax rate approx. 20%
- Basic earnings per share: CHF 0.49 (H1 2023: CHF 7.93)



Free cash flow of CHF 9.8 million

Positive free cash flow despite challenging market environment

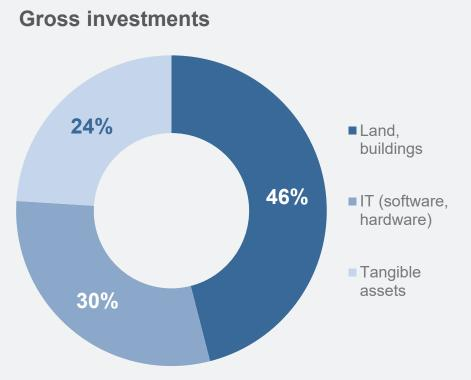


Operating activities

¹ Excluding a sale of a building in the first half of 2023.

in CHF million

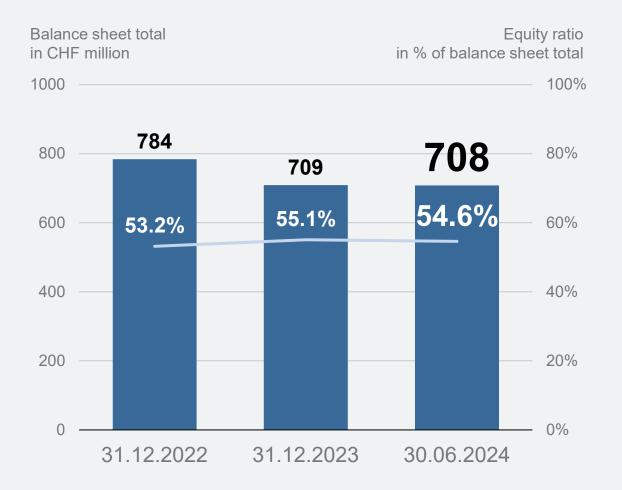
Gross investment volume

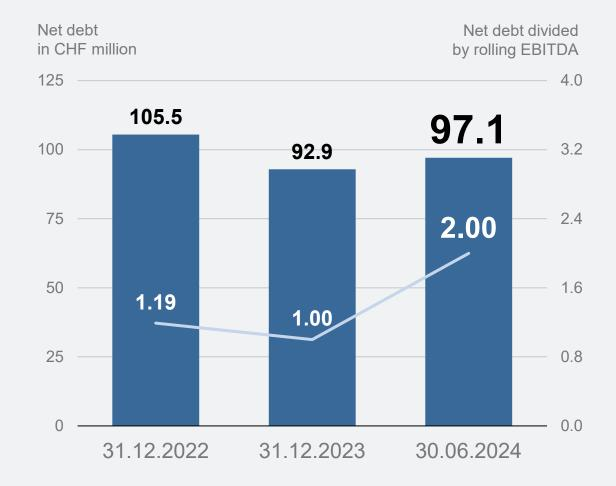


- Gross investment: CHF 8.2 million (H1 2023: CHF 13.3 million)
 - Tangible assets: CHF 6.1 million (H1 2023: CHF 9.9 million)
 - Intangible assets: CHF 2.0 million (H1 2023: CHF 3.5 million)
- Investments in participations: CHF 4.6 million (H1 2023: CHF 2.1 million)
- Investments in buildings of approx. CHF 3.8 million
- Planned investment volume going forward (excl. acquisition and sale of companies): approx. 3% of annual revenues

Financial foundation remains very solid

High equity ratio, stable net debt ratio





AGENDA

- 1. First half of 2024 at a glance
- 2. Financial reporting
- 3. Priority areas and outlook for 2024
- 4. Questions and answers

Strengthened market position in China

Majority stake (56%) in Hosver as at beginning of July 2024

Hosver

- Leading manufacturer of machines for processing high-voltage cables for electromobility
- Founded in 2014, approx. 160 employees, production facilities in Suzhou (west of Shanghai)
- Broad engineering know-how
- Excellent contacts to key customers like BYD

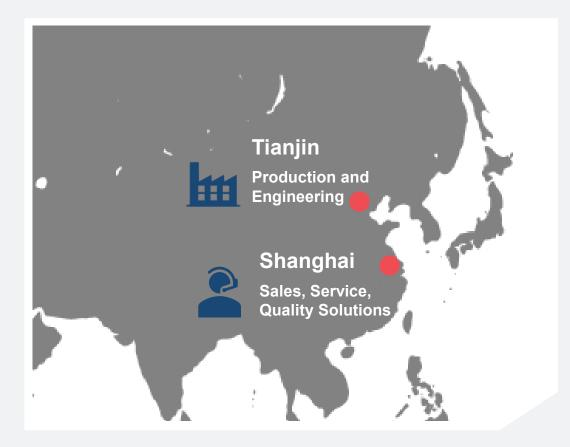




Strengthening of the locations in China

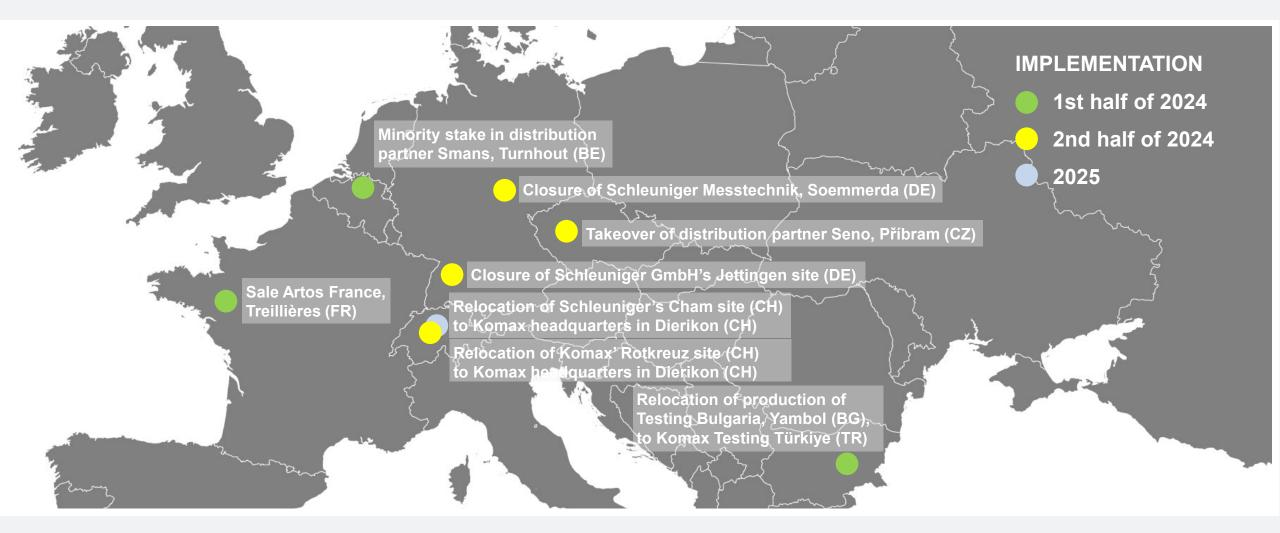
Relocation of production from Komax Shanghai to Schleuniger Tianjin

- Schleuniger Tianjin production site expanded:
 - Localization of twisting machines previously produced in Switzerland for the Chinese market
 - Relocation of production from Komax Shanghai to Schleuniger Tianjin by the end of 2024 at the latest
- In addition to the Schleuniger products, Schleuniger Tianjin will manufacture Komax products, produced at Komax Shanghai so far
- Know-how transfer (operations and engineering) from Komax
 Shanghai to Schleuniger Tianjin in progress
- Shanghai site focuses on sales, service, and testing products



Consistent structural optimizations in Europe

Numerous measures lead to profitability improvements in the mid-term



Optimization of site structure and product portfolio

Closure of sites in Germany and Bulgaria affects approx. 90 employees



Quality Solutions

- Closure of Komax Testing Bulgaria in H1 2024
- Production expansion at Komax Testing Türkiye
- Strengthening the position in the Turkish growth market



Test Automation

- Closure of Jettingen site in H2 2024
- Product portfolio in the area of Test Automation abandoned



Quality Tools

- Closure of Schleuniger
 Messtechnik in H2 2024
- Focus on two production sites one in Europe and one in Asia

komax

 Step-by-step streamlining of product portfolio

Focus in Switzerland on two production sites

Schleuniger in Cham and Komax in Rotkreuz move to the renovated buildings in Dierikon

Termination of rental agreements in Rotkreuz (end of 2024) and Cham (end of 2025) leads to considerable cost savings, facilitates collaboration, and reduces the ecological footprint in Switzerland.



Cham and Rotkreuz sites



Headquarters in Dierikon

Eliminating product portfolio overlaps

Implementation of a best-of strategy

Reduction of complexity and cost

 Adjustments in the Cut & Strip und Wire Stripper product portfolio categories

Cut & Strip

- Production stop of Kappa model series at Komax in Dierikon at the end of 2024
- Focus on products, produced by Schleuniger in Thun

Wire Stripper

- Production stop of Mira model series in Japan by mid-2025
- Focus on products, produced by Schleuniger in Thun
- Lower maintenance and complexity costs thanks to streamlined product portfolio



Further streamlining of distribution network

Elimination of redundancies in the Benelux and Czech markets

Bundling of parallel distribution channels to increase customer proximity with just one point of contact and ability to react faster to their needs.



Czech Republic – takeover of Schleuniger distribution partner

- Acquisition of Seno as of beginning of July 2024
- Integration of Seno and its five employees into Komax Czech Republic Trading



komax

Benelux – transfer of Schleuniger product portfolio to Komax distribution partner

- Minority stake (3%) in Smans as of end of June 2024, which is the long-term distribution partner of Komax in Benelux
- In return: transfer of Schleuniger Benelux distribution unit (3 employees) and Schleuniger product portfolio

Digital transformation progressing

The Komax Group is digitalizing numerous processes to further increase efficiency

Targets

- Digital end-to-end solutions for internal processes of the Komax Group, customer interfaces, as well as SMART FACTORY by KOMAX offerings
- Improving quality of processes, products, and services
- Boosting cost efficiency

Milestones achieved in first half of 2024

- Improved digital customer management with Salesforce
- More efficient collaboration in engineering between the locations in China and with the headquarters in Switzerland with CIM Database
- Simplified organization in HR with SAP SuccessFactors



Temporary and sustainable cost reduction

Numerous cost-reduction measures implemented early-on - with positive impact on EBIT

Structural



Organizational structure

- Closure of sites
- Bundling of know-how
- Optimization of the distribution network
- Merger of Komax- and Schleuniger subsidiaries



Product portfolio

- Eliminating overlaps
- Best-of strategy
- Complexity reduction

Cost management

- Recruitment freeze
- Slight reduction of employees
- Reduction of travel and consulting costs

Cyclical



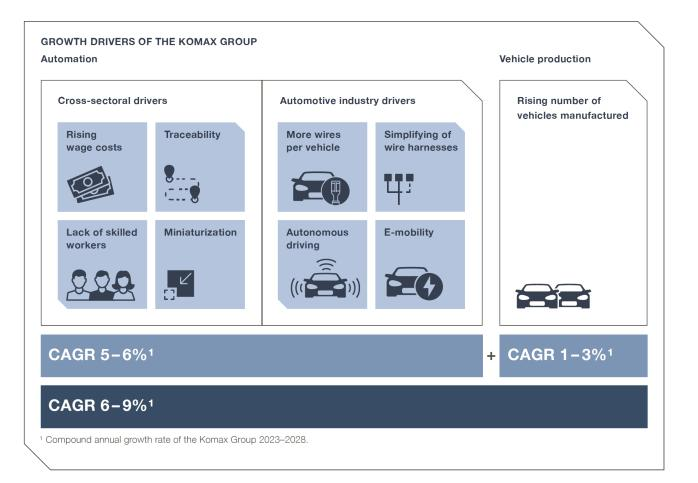
Short-time work

- Komax in Dierikon since
 1 May (manufacturing) and
 1 July (whole company)
- Schleuniger in Cham since
 1 July 2024



Growth driver automation intact

80% of wire processing is still manual work



- Eldorado scenario in automation
- 90% automation potential
 - 80% manual work
 - 20% machine-based work, overall equipment effectiveness (OEE) amounts to just 50%, however, which gives rise to a further 10% in automation potential
- As in 2023, around 90 million vehicles are expected to be manufactured in 2024

Priority areas in second half of 2024

- Mastering the volatile market situation and emerging stronger from it
 - Upholding flexibility
 - Increasing sales and distribution activities
 - Keeping costs at a low level
- Implement optimizations in sales and distribution network, site structure, and product portfolio
- Strengthening market position in China
- Launch of various product innovations
- Presentation of innovative power at the WirePro Expo trade fair (19–21 November at Messe Luzern, Switzerland)

Outlook

Slight improvement in market situation expected

- The Komax Group is convinced that it will emerge strengthened from the current phase of weakness. It expects a slight improvement in the market situation in the second half of 2024. However, the visibility of business development remains low.
- Taking the first six months into account, the Komax Group expects revenues for 2024 as a whole to be around 20% lower than in the previous year. Thanks to numerous measures and strict cost discipline it still expects EBIT to be modestly positive, despite the decline in revenues.
- Customers' interest in increasing automation remains high, as does the potential of the Komax Group. This will materialize as soon as the willingness to invest – which is currently limited owing to excess capacity and geopolitical uncertainties – picks up again.

AGENDA

- 1. First half of 2024 at a glance
- 2. Financial reporting
- 3. Priority areas and outlook for 2024
- 4. Questions and answers

Next financial communication

Financial calendar

Investor Day	22 November 2024	
Preliminary information on 2024 financial year	21 January 2025	
Annual media and analyst conference on the 2024 financial results	11 March 2025	
Annual General Meeting	16 April 2025	
Half-year results 2025	12 August 2025	

Contact

Roger Müller Industriestrasse 6 6036 Dierikon Switzerland

+41 41 455 06 16 roger.mueller@komaxgroup.com

komaxgroup.com

Note on forward-looking statements

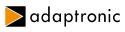
This presentation contains forward-looking statements in relation to the Komax Group, which are based on current assumptions and expectations. Unforeseeable events and developments could cause actual results to differ materially from those anticipated. Examples include: changes in the economic and legal environment, the outcome of legal disputes, exchange-rate fluctuations, unexpected market behavior on the part of competitors, negative publicity, and the departure of management-level employees. The forward-looking statements are pure assumptions, made on the basis of information that is currently available.





QUESTIONS AND ANSWERS

komax



Di.IT



Schleuniger

