





EXTRA-DURABLE WATERPROOF FLOOR

COREPEL.COM



UNBEATABLY DURABLE	02
ENCAPSULATED WOOD CORE	10
ESSENCE BALANCE	14
- WOOD EDITION OVERSIZE + (SMART LINE XXL WOOD)	16
- WOOD EDITION OVERSIZE (SMART LINE XL WOOD)	22
- STONE EDITION OVERSIZE (SMART LINE XL STONE)	28
- WOOD EDITION CLASSIC	34
FACTS	40





80161 **MOLINO FARINA** WOOD EDITION OVERSIZE +

#### **UNBEATABLY** DURABLE


Our everyday lives are full of the hustle and bustle of different activities. So it is all the more important that we have resilient flooring that keeps pace with all our needs. A COREPEL floor effortlessly rises to the challenge.


A COREPEL resilient floor can withstand whatever life throws at it - children playing, pets romping around, objects falling - and still maintains its beauty.

With its Enhanced Wood Core embedded in high-performance resin, it is dimensionally stable, waterproof and resistant to scratches and dents.

The high percentage of wood contained in COREPEL's core is exclusively from certified and controlled sources. And it is the first floor ever to meet the requirements set out in the DEC standard.

COREPEL: the right choice for the long run.







# **5X** STRONGER

Let the sunlight in and enjoy the warmth - a COREPEL floor retains its shape under any condition.

COREPEL's floor panels fit together as seamlessly as the pieces of a puzzle. To ensure that this remains the case even when temperatures fluctuate, its wooden core is embedded in heat-resistant resin, altogether creating a bond between panels that is five times stronger than other designer floors.

Even when exposed to moisture and high loads, the joints between the panels hold tight. Even an uneven subfloor is no problem for COREPEL. Its surface stays smooth and beautiful.

So, what are you waiting for? Open the curtains and let the sunshine in - even if you have floor-to-ceiling windows.

COREPEL always retains its form.



# 100% WATERPROOF

There is no need to worry if COREPEL ends up covered in splashes and drips – it is waterproof.



06



Whether Trixie's had a little accident or someone's spilled a soft drink, all kinds of puddles can quickly cause a wooden floor to warp. But that is not the case with COREPEL.

Have your children come running indoors, still wearing their soaking-wet shoes, after the heavens opened? That is not a problem! COREPEL's tight joints don't let the slightest drop of moisture through.

COREPEL ESSENCE BALANCE (formerly Smart Line) floors are even suitable for use in bathrooms and laundry rooms. They don't swell or absorb odors. Quite the contrary. They are easy to steam clean or wet mop.

As 100% waterproof also means 100% practical.

#### **EXTREMELY** ROBUST

COREPEL fits into your active life. In all the rooms that are at the heart of the home.

Sharp edges can do a great deal of damage to floor coverings. But COREPEL has it perfectly protected. Thanks to its extraordinary abrasion resistance, soccer boots or surfboards leave just as few traces as animal claws or exercise machines.

COREPEL adds a brilliant touch to all hightraffic areas of the home - from the hall to the wet room. And, since it is resistant to the heat and cold, it is also an ideal choice for kitchens or conservatories.

Live life the way you want to. Your COREPEL resilient floor will remain intact and beautiful - every time it is used.

#### Martindale test

The Martindale method is used to the conditions created by children

#### Taber test

During the Taber test, a product's abra resistance is tested by using falling sand in a targeted manner. COREPEL ESSENCE BALANCE (formerly Smart Line) was still as flawlessly beautiful after 8,000 cycles as it was at the beginning. Its impressive quality corresponds to Use Class 33 (EN 16511:2019).

80071 MOLINO MELANGE WOOD EDITION OVERSIZE +



### ENCAPSULATED WOOD CORE

In the same way that an oyster shell provides a protective casing for the pearl inside, a shell of high-performance resin protects COREPEL's wooden core.

The COREPEL ESSENCE BALANCE (formerly Smart Line) core consists of natural wood, which is encased in protective high-performance resin. That is why COREPEL can withstand intense home workouts, stomping children and falling household items - in short, any challenge that you might encounter in your everyday family life.

As unyielding as COREPEL is in the face of adverse influences, it has just as gentle an impact on the environment. The wood used in COREPEL floors is exclusively FSCcertified.

And the fact that COREPEL has been awarded labels such as FloorScore, Greenguard Gold, VOC A+ and CARB/TSCA clearly illustrates that it is manufactured as part of an amazingly low-emission production process and ensures highest indoor air quality.



# A TOUGH PERFORMER GENTLE WITH NATURE

ESSENCE BALANCE THE CORE

COREPEL ESSENCE BALANCE (formely Smart Line) is the most classic of our design floorings. Its core contains a large share of natural wood from certified sources only. Encased in protective high performance resin it provides enhanced stability.

> 80131 MOLINO SMOKY WOOD EDITION OVERSIZE +

# DURABLE ECO COMPOSITE THE NEW STANDARD

COREPEL is particularly durable and eco-friendly, containing a high share of wood exclusively from FSC-certified sources. It is the first flooring ever to meet the requirements set out in the new DEC standard and therefore classed as a Durable Eco Composite.

2



#### ESSENCE BALANCE **THE SMART** CHOICE

COREPEL remains aesthetic, stable and durable even under the most challenging conditions.

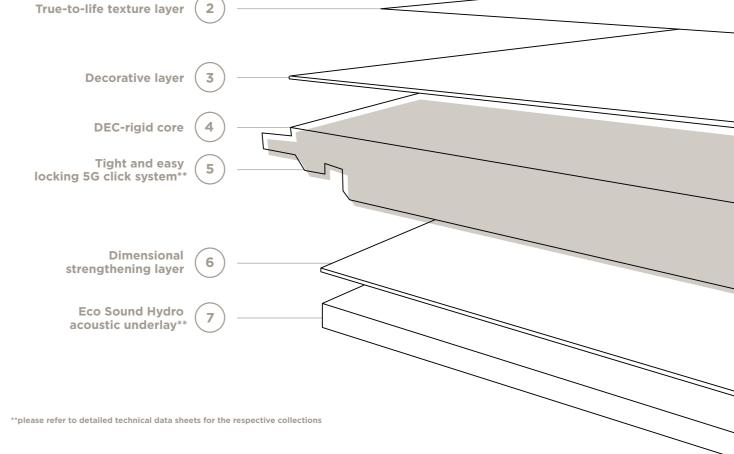
The COREPEL ESSENCE BALANCE Equipped with an Eco Sound Hydro (formerly Smart Line) decors are particu- accoustic underlay, it is optimized to larly authentic in material and appearance reduce noise to a minimum. Its impact and are as beautiful as natural wood. This permanently good appearance with- click system ensures easy and quick stands time - regardless of use.

Floors based on wood fibers are protected against fungi and moisture. With the ability to withstand abrasion, ESSENCE BALANCE (formerly Smart Line) even achieves a 33 use class rating. And although it looks smooth, the floor has proven anti-slip properties, with an R10 (WOOD EDITION CLASSIC R9) class ranking. A lifetime warranty for residential use ensures that COREPEL will literally be the floor of your life.

The acoustic properties are also impressive: COREPEL ESSENCE BALANCE (formerly Smart Line) is perfect for use in apartment buildings or open spaces with high ceilings and is as quiet as a mouse.

sound insulation is up to 16 decibels. A 5G installation







#### **Robust protective layer**

- » Hard-wearing
- » Antibacterial
- » Slip resistant
- » Extremely scratch
- and stain resistant

# WOOD EDITION OVERSIZE+

ESSENCE BALANCE

OVERSIZE +





DECORS









#### NATURAL PERFECTION.







WOOD EDITION OVERSIZE + boasts tiles with even greater length and width. This oversized format speeds up laying and ensures a stylish look. Thanks to their synchronous structures, the panels feature a distinctive, natural-looking wood texture. The pattern only repeats itself every 16 panels.

> 2025 x 244 x 8 mm 79.72" x 9.61" x 0.31"





 WOOD EDITION OVERSIZE + in wood decor offers abundant natural style, coupled with all the robustness and water resistance of a typical COREPEL floor. Perfect for taking on everyday life!

ESSENCE BALANCE WOOD EDITION OVERSIZE+

# WOOD EDITION OVERSIZE

ESSENCE BALANCE







#### **AN IDEAL AESTHETIC.**

















The beautiful synchronous structures look at least as good as real wood. The pattern only repeats itself every 24 panels, so the flooring has a calm, natural look perfect for infusing the space with your own personal style.

1845 x 244 x 7.5 mm 72.63" x 9.61" x 0.29"



4550 CRYSTAL OAK BLOND GREY

26



4550 CRYSTAL OAK BLOND GREY


Combine WOOD EDITION OVER SIZE with unusual and exciting interiors. Pampas grass, polished vases
and pops of color contrast the calm
Created by the floor. Classic white skirting boards further accentuate the extraordinary of the WOOD EDITION
OVERSIZE floor.

# **STONE EDITION** OVERSIZE



DECORS











STONE EDITION OVERSIZE is the perfect match for large rooms. When touching the stone structure on the oversized panels you might believe they are real. Enjoy the authentic feel of stone tiles – without laborious laying.

1380 x 398 x 7.5 mm 54.33" x 15.66" x 0.29"





STONE EDITION OVERSIZE provides an oasis of calm filled only with the bare essentials. Porcelain fixtures and heavy wood accentuate the natural look of stone.

# WOOD EDBION ASSIC

34





#### SUBTLE ELEGANCE.

















WOOD EDITION CLASSIC is sleek and unpretentious. Modern, yet minimal. The natural, neutral aesthetic lays the groundwork for tasteful interiors.

> 1380 x 195 x 5.5 mm 54.33" x 15.66" x 0.29"





paired with turquoise or watery blues terned porcelain accents. and pastels creates a contemporary

The authentic wood look provides a aesthetic that really stands out. Subtle in neutral foundation that really pulls the appearance, WOOD EDITION CLASSIC room together. A darker wood stain is complemented by pale or lightly pat-

## FACTS

#### ESSENCE BAL

Class of usage Thickness

Pcs/box Surface area per box

Box/pallet Weight/box

Weight/pallet Warranty residential ( https://www.corepel.o Warranty commercial https://www.corepel.o

Warranty commercial https://www.corepel. Unique plank design Domestic usage interi Commercial usage interi Vaterproof Type of installation Surface without transi Post installation temp Type of edge Reaction to fire Floor heating Thermal resistance Antistatic Formaldehyde emissi Slip resistance Abrasion resistance (fit

Abrasion resistance (f Micro-scratch resistar Impact resistance larg Resistance to indental

Stain resistance Strength of joint (shor

Gloss level Light fastness

Castor chair resistand Burning cigarette

Antibacterial resistan Sustainable certificati

VOC emission PVC free

Width Length

LANCE RT LINE)			WOOD EDITION OVERSIZE+ (XXL WOOD)	WOOD EDITION OVERSIZE	STONE EDITION OVERSIZE (XL STONE)
		EN 16511:2019			
		EN 16511:2019	8 mm, 0.31 in.	7.5 mm, 0.29 in.	7.5 mm, 0.29 in.
		EN 16511:2019			
		EN 16511:2019	2025 mm, 79.72 in.	1845 mm, 72.63 in.	1380 mm, 54.33 in.
			1.9 m², 20.45 sqft	2.25 m², 24.22 sqft	2.75 m², 29.60 sqft
			18.08 kg, 39.86 lbs	20.78 kg, 45.81 lbs	19.86 kg, 43.78 lbs
l (as per separate warrant <u>)</u> I.com/en/service/warrant		ration)	limited lifetime	limited lifetime	limited lifetime
nterior use			for example: classroom, offices, stores	for example: classroom, offices, stores	for example: classroom, offices, stores
					100% waterproof
			5G Click	5G Click	5G Click
		EN 16511:2023			
iperature range			-34°C to +70°C, -30°F to +160°F	-34°C to +70°C, -30°F to +160°F	-34°C to +70°C, -30°F to +160°F
	CE	EN 13501-1:2010	B <sub>ff</sub> -s1, flame retardant, no/low smoke emission	B <sub>fl</sub> -s1, flame retardant, no/low smoke emission	B <sub>fi</sub> -s1, flame retardant, no/low smoke emission
	CE		max. 0.1 (m2K)/W	max. 0.1 (m2K)/W	max. 0.1 (m2K)/W
		EN 1815:2011			
sion	CE	EN 717-1:2005	Class E1/2020, under detection limit (CARB2/TSCA VI compliant)	Class E1/2020, under detection limit (CARB2/TSCA VI compliant)	Class E1/2020, under detection limit (CARB2/TSCA VI compliant)
		EN 14041:2008			
	CE	DIN 51130:2014	R10	R10	R10
		EN 16511:2019		IP ≥ 8000, class 34	
ance		EN 16511:2019	MSR-A1	MSR-A1	MSR-A1
		EN 16511:2019	> 1800 mm / 70.86 in., class 34	> 1800 mm / 70.86 in., class 34	
ation		ISO 24343-1:2012	≤ 0.15 mm / 0.005 in.	≤ 0.15 mm / 0.005 in.	≤ 0.15 mm/ 0.005 in.
		EN 438-2:2019			
ort side/long side)		ISO 24334:2019	3x higher than class 34 (11.28 kN/m)	3x higher than class 34 (11.28 kN/m)	3x higher than class 34 (11.28 kN/m)
		EN 20105:1995	light fast, ≥ 6	light fast, ≥ 6	light fast, ≥ 6
		EN 1399:1998	yes	yes	yes
		ISO 22196:2011			
tion				FSC mix	FSC mix
		ISO 16000			
			yes	yes	yes
t		ASTM F963	pass (>0.25 ppm)	pass (>0.25 ppm)	pass (>0.25 ppm)

## FACTS

#### ESSENCE BALANCE

(FORMERLY SMART LINE)

#### Class of usage Thickness EN 16511:2019 EN 16511:2019 Class 33 5.5 mm, 0.25 in. EN 16511:2019 EN 16511:2019 195 mm, 7.67 in. 1380 mm, 54.33 in. Pcs/box Surface area per box Warranty commercial (as per separate warranty declaration) https://www.corepel.com/en/service/warranty Warranty commercial (as per separate warranty declaration) https://www.corepel.com/en/service/warranty nttps://www.corepel.com/en/ser Unique plank design Domestic usage interior use Commercial usage interior use for example: classroom, offices, stores 100% waterproof Waterproof Type of installation Surface without transition moldings Post installation temperature range Type of edge Reaction to fire Floor heating Thermal resistance Antistatic 5G Click -34°C to +70°C, -30°F to +160°F V-groove 4-sided B<sub>n</sub>-s1, flame retardant, no/low smoke emission embedded (liquid based) radiant floor heating max. 0.1 (m2K)/W Antistatic Formaldehyde emission CE EN 1815:2011 CE EN 717-1:2005 Class E1/2020, under detection limit (CARB2/TSCA VI compl Slip resistance Slip resistance CE EN 14041:2008 CE DIN 51130:2014 IP ≥ 8000, class 34 MSR-A1 Abrasion resistance (falling-sand method)EN 16511:2019Micro-scratch resistanceEN 16511:2019 > 1800 mm / 70.86 in., class 34 ≤ 0.15 mm/0.005 in. Impact resistance large ball Resistance to indentation no visible change (acetone, coffee, hydrogen peroxide) 3x higher than class 34 (11.28 kN/m) 4 points, matt oiled look light fast, ≥ 6

#### WOOD EDITION CLASSIC

WORLD BRANCH	



